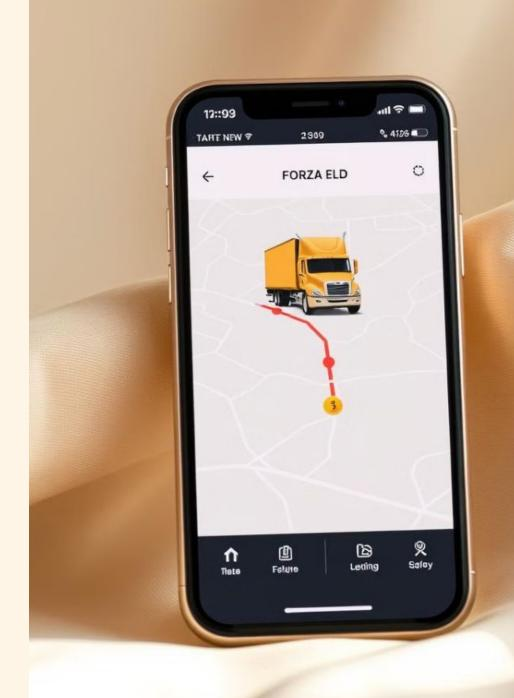
## FORZA ELD App Permissions

This presentation outlines the necessary permissions for the FORZA ELD app on Android and iOS devices.



## Android Permissions

Location

Set to Always for accurate

tracking.

Bluetooth

Enable for connecting to

ELD devices.

Background App

Refresh

Allow for continuous

operation.

Cellular Data

Enable for data usage.



## iOS Permissions

Location

Set to Always for accurate

tracking.

Bluetooth

Enable for connecting to

ELD devices.

Background App

Refresh

Allow for continuous

operation.

Cellular Data

Enable for data usage.





## Permission Steps

Open Settings

From your device's home screen.

Select FORZA ELD App

Scroll down the Settings screen.

**Grant Permissions** 

Enable toggles for Location, Bluetooth,

Background App Refresh

Data.





# Why Permissions are Needed

- 1 Location Tracking

  Accurate tracking of vehicle location.
- 2 Bluetooth Connectivity
  Communication with ELD devices.
- Background Operation
  Continuous monitoring and data recording.
- Data Usage

  Data transfer for logging and reporting.



# Benefits of Enabling Permissions

#### Compliance


Meet regulatory requirements.


#### Safety

Enhanced driver safety features.

#### Efficiency

Streamlined operations and data management.





## Troubleshooting

?

Check device settings.



Restart the app and device.



Contact FORZA ELD support.





## Key Takeaways

Enabling permissions is crucial for the FORZA ELD app to function properly. By granting access to location, Bluetooth, background app refresh, and cellular data, you ensure compliance, safety, and efficiency.

